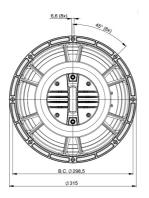
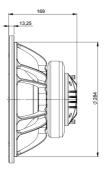


12FCX76 8Ω

Coaxials - 12.0 Inches

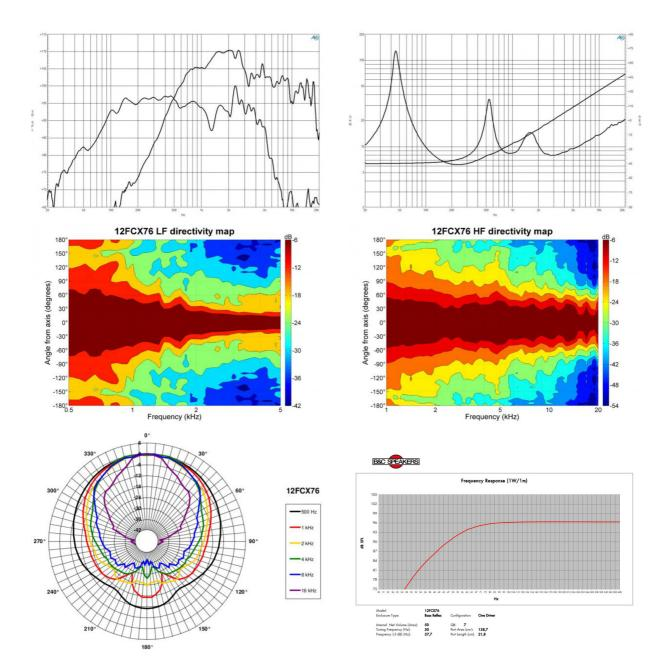






- 700 W continuous program power capacity
- 80° nominal coverage
- 47 18000 Hz response
- 98 dB sensitivity
- 50.5 mm (2") HF unit exit diameter
 Single Ferrite magnet assembly
- Aluminium demodulating ring allows a very low distortion figure





SPECIFICATIONS

Nominal Diameter	320 mm (12.0 in)
Nominal Impedance	8 Ω
Minimum Impedance LF	6.3 Ω
Minimum Impedance HF	7.8 Ω
Frequency Range	47 - 18000 Hz
Dispersion Angle ¹	80 °
Woofer Cone Treatment WP	Waterproof Front Side
Magnet Material	Ferrite

SPECIFICATIONS LF UNIT

Sensitivity ²	98.0 dB
Nominal Power Handling ³	350 W
Continuous Power Handling ⁴	700 W
Voice Coil Diameter	76 mm (3.0 in)
Winding Material	Copper
Flux Density	1.0 T
Former Material	Glass Fibre
Winding Depth	16.5 mm (0.65 in)
Magnetic Gap Depth	8.0 mm (0.31 in)

SPECIFICATIONS HF UNIT

Sensitivity ⁵	106.0 dB
Nominal Power Handling ⁶	80 W
Continuous Power Handling ⁷	160 W
Voice Coil Diameter	75 mm (3.0 in)
Winding Material	Aluminium
Flux Density	1.6 T
Diaphragm Material	Titanium
Recommended Crossover ⁸	1.2 kHz
Inductance	0.14 mH

PARAMETERS MOUNTING AND SHIPPING INFO CROSSOVER

Resonance Frequency	47 Hz	Overall Diameter	315 mm (12.5 in)
Re	5.3 Ω	Bolt Circle Diameter	298 mm (11.7 in)
Qes	0.35	Baffle Cutout Diameter	282 mm (11.1 in)
Qms	11.0	Depth	169 mm (6.65 in)
Qts	0.34	Flange and Gasket Thickness	14 mm (0.55 in)
Vas	82.0 dm ³ (2.98 ft ³)	Net Weight	8.0 kg (17.6 lb)
Sd	522.0 cm ² (80.9 in ²)	Shipping Units	1
ηο	2.3 %	Shipping Weight	9.3 kg (20.5 lb)
Xmax	± 6.5 mm	Shipping Box	7216 720 02 :=\
Xvar	± 5.0 mm	425x425x224 mm (16.	/3x16./3x8.82 in)
Mms	54.0 g		
BI	15.6 Txm		
Le	1.3 mH		
EBP	134 Hz		

SERVICE KIT

LF recone kit	RCK12FCX768
MF replacement diaphragm	MMD3BTN8M

- Included by -6 dB down points.
 Applied RMS Voltage is set to 2.83V.
 2 hours test made with continuous pink noise signal within the range Fs-10Fs. Power calculated on rated minimum impedance. Loudspeaker in free air.
 Power on Continuous Program is defined as 3 dB greater than the Nominal rating.
 Applied RMS Voltage is set to 2.83V.
 2 hour test made with continuous pink noise signal within the range from the recommended crossover frequency to 20 kHz. Power calculated on rated minimum impedance. Loudspeaker in free air.
 Power on Continuous Program is defined as 3 dB greater than the Nominal rating.
 12 dR/oct or higher slope high-pass filter
- 8. 12 dB/oct. or higher slope high-pass filter.